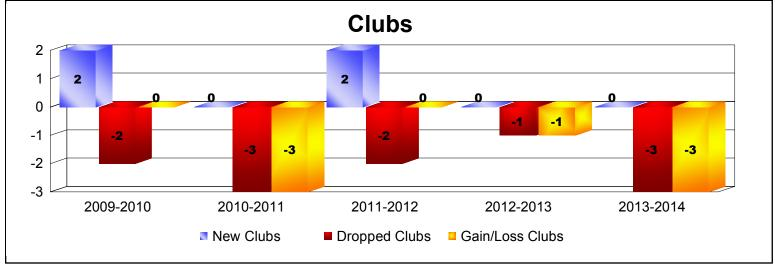
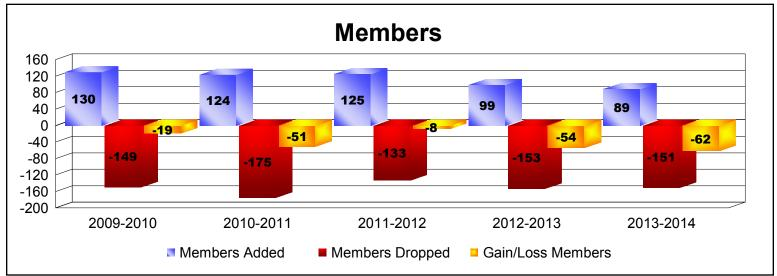
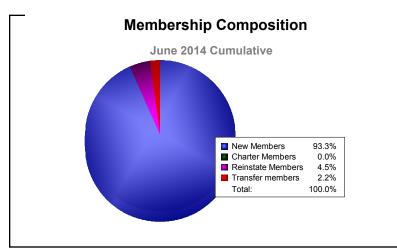
District 3 A

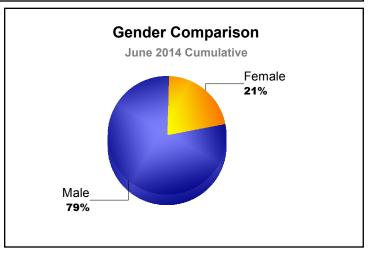
As of June 2014 Cumulative

Year	New Clubs	Dropped Clubs	Gain/ Loss Clubs	New Members	Charter Members	Reinstate Members	Transfer Members	Total Member Added	Total Members Dropped	Gain/ Loss Members
2009-2010	2	-2	0	81	44	2	3	130	-149	-19
2010-2011	0	-3	-3	100	3	2	19	124	-175	-51
2011-2012	2	-2	0	66	48	8	3	125	-133	-8
2012-2013	0	-1	-1	83	1	15	0	99	-153	-54
2013-2014	0	-3	-3	83	0	4	2	89	-151	-62
Average	1	-2	-1	83	19	6	5	113	-152	-39









MBR0065 Page 1 of 1 9/2/2014 12:31:54PM